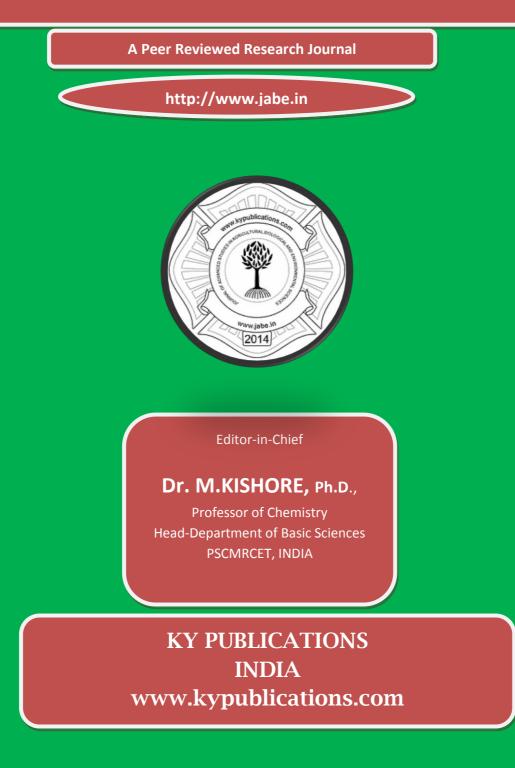
## JOURNAL OF ADVANCED STUDIES IN AGRICULTURAL, BIOLOGICAL AND ENVIRONMENTAL SCIENCES (JABE)



### JOURNAL OF ADVANCED STUDIES IN AGRICULTURAL, BIOLOGICAL AND ENVIRONMENTAL SCIENCES (JABE)-EDITORIAL BOARD

Dr Puran Bridgemohan Associate Professor Department of Crop Sciences The University of the Trinidad and Tobago, Waterloo Research Centre, Carapichaima, Trinidad & Tobago	Dr Mulugeta Atnaf Plant breeder Ethiopian Institute of Agricultural Research Ethiopia
Dr. M.H.Fulekar, Professor & Dean School of Environment & Sustainable Development Central University of Gujarat Gandhinagar, Gujarat- 382 030, India	Dr.S.RAMESH KUMAR Assistant Professor (Horticulture) Department of Horticulture Vanavarayar Institute of Agriculture, Manakkadavu, Pollachi, Tamil Nadu, India.
Dr. SAINUDEEN PATTAZHY Associate Professor in Zoology S.N.College Kollam KERALA, INDIA.	Dr.M.Karthikeyan Dept of Cooperatives ICDS, Ambo University, Ethiopia
Dr M. S. Joshi Associate professor of Plant Pathology, Dr. B. S. Konkan Krishi Vidyapeeth, Dapoli, Ratnagiri (M.S.) India	Dr. M.S. DHANARAJAN Principal, Jaya College of Arts and Science, Thirunindravur, Chennai - 602024.India
Dr Gibson Sijumbila Department of Physiological Sciences, School of Medicine, University of Zambia, Zambia	Dr. Michael A. Nwachukwu Department of Environmental Technology, Federal University of Technology Owerri (FUTO) Nigeria.
Dr. Arvind Bijalwan Faculty of Technical Forestry Indian Institute of Forest Management (IIFM) An Autonomous Institute of Ministry of Environment and Forests Government of India, Nehru Nagar, Bhopal– 462 003 Madhya Pradesh, India	Dr. AWADHESH KUMAR SHARMA Department of Cardiology PGIMER & Dr RML Hospital, New Delhi
Dr Puja Rattan Sher-e- Kashmir University of Agricultural Sciences and Technology of Jammu (SKUAST-J), Main Campus, Chatha, Jammu, J&K 180009, India	Dr D.V. Pathak Scientist Regional Research Station Bawal Haryana India
Dr Amjad Ali Channa Faculty of Animal Husbandry and Veterinary Sciences, Sindh Agriculture University Tandojam. Pakistan.	Dr.Swathi Aluri Department of Biotechnology, College of Science and Technology, Andhra University, Visakhapatnam - 530003, Andhra Pradesh, India

This work is licensed under a Creative Commons Attribution 4.0 International

License.

 $\odot$ 

۲

ΒY

A Peer Reviewed & Refereed, International Open Access Journal Vol.1.Issue.1.2014



http://www.jabe.in

## THE GROWTH, YIELD AND SEED QUALITY OF SOLANUM MACROCARPON AS AFFECTED BY NPK FERTILIZER

ADEYEYE A.S<sup>1</sup>, AKANBI W.B<sup>2</sup>, OLALEKAN K.K<sup>3</sup>

<sup>1</sup>Federal University ,Wukari, Taraba State, Nigeria
<sup>2</sup>Ladoke Akintola University of Technology, Ogbomosho ,Oyo State, Nigeria
<sup>3</sup>Osun State University, Ejigbo Campus ,Osogbo, Osun State Nigeria



Article History Received on:18-08-2014 Revised on:29-08-2014 Accepted on:30-08-2014



#### INTRODUCTION

#### ABSTRACT

The growth, yield and seed qualities of solanum macrocarpon in respond to NPK fertilizer was investigated. The fertilizer treatments were: (0, 100, 200, 300, 400 kg/ha) of NPK 15, 15, 15. The experiment was laid out in a randomized complete block design with four replications. The data collected were: plant height, leaf area, number of leaves and off shoot per plant and seed parameters which are: fruit size, ripening stages. The analysis of variance (ANOVA) was used at 5% level of probability to separate the means. Fertilizer applications had significant effect on the vegetative parameters taken and 400kg/ha of NPK produced plants that are better than other treatments, which is not significantly different from application of 300kg/ha fertilizer .Fruit size and ripening stages have significant effects on solanum macrocarpon seed qualities. The harvesting of fruits at half and full ripe stages produced seeds with similar qualities while the fruits from deep and breaker stage ripening produced significantly lower seed qualities. The biggest fruits produced seeds with the best qualities. It is therefore concluded that 300kg/ha NPK is optimum for the production of solanum microcarpon and half ripening stages of fruits with 5cm diameter produced best seed qualities.

Key Words: solanum microcarpon ,NPK fertilizer ,Fruits Qualities.

Cite this article: ADEYEYE A.S et al . "THE GROWTH, YIELD AND SEED QUALITY OF SOLANUM MACROCARPON AS AFFECTED BY NPK FERTILIZER.". Journal of Advanced Studies in Agricultural, Biological and Environmental Sciences, 1(1): 2014, 52-57

©KY Publications

Solanum microcarpon is one of the most important vegetable commonly used in southern Nigeria. It contribute substantially to the people diet as source of soup and widely grown for both consumption and for sales due to its potential leaf production (Ojo and Olufolaji ,1997).Despite of the significant of this vegetable in the traditional farming systems and its dietary important ,it cultivation and productivity like other leafy vegetables is limited by the declined soil fertility in other words when the soil nutrient diminishes in the way that lower its ability to support and nourish plants (Donoran and Casey,1998).Solanum microcarpon being a vegetable required Nitrogen for cell division and enlargement, production of protoplasm and leaf size development, while the disturbance of these physiological process as a result of inadequate nutrient supply will eventually lead to yield reduction. Akanbi and Togun,(2002) reported an increase in leaf size and shoot yield with increase in level of available Nitrogen on celosia and amaranth. Variability in fruits size and weight has a significant impact on fruits and seeds qualities while the final fruit weight of crop is a long term

# A Peer Reviewed & Refereed, International Open Access Journal Vol.1.Issue.1.2014



http://www.jabe.in

integration of climatic, nutritional, cultural and biological events. The actual fruit weight results from the balance between assimilates supply by photosynthesis and assimilates demand from all individual competing sinks (Warren, 1972, Bentin et al 1998).

The increase in potential fruit size and weight has been reported to be under the control of available nutrients (especially N) before and just after anthesis. Nitrogen has been reported to promote auxins synthesis, cell division and enlargement as well as influenced synthesis and partitioning of photosynthentate in vegetable. Hence there is high positive correlation between final fruit weight and seed qualities in vegetables such as tomato (Bentin et al 1998 and Okra Akanbi ,2002). The role played by fruit size in seed qualities of fruit vegetables cannot be under scored. In some crops, fruit sizes he plant were allowed to grow for determine fruit traits such as number of seeds, seed weight and viability. The implication is that growers and seed producer need to take into consideration fruit size when selecting fruits for seed production. Hence the aim of the study is to assess the effects of Nitrogen supply on growth, shoot and seed yield of solanum marcrocarpon and also to assess the relationship between fruit size, ripening stages and seed qualities.

#### MATERIALS AND METHODS

T he experiment was conducted at Ladoke Akintola University of Technology, Ogbomoso to assess the effect of NPK fertilizer, fruit size and fruit ripening stage on the growth ,yield and seed qualities of solanum macrocarpon. Ogbomoso is on the latitude 8″ 10<sup>N</sup> and longitude 4″10<sup>E</sup> with 420meters above the sea level. It has a bimodal rainfall pattern (1150mm --- 1250mm per year) with the peak in July and September and short rainfall break in August while the dry season last from November to March. It has a minimum temperature of 28<sup>0c</sup> and maximum temperature of about 74<sup>0c</sup> all year round except in January when the dry winds blow from the North .The soil of the experimental site was sandy loam and has been under guinea grass fallow for two years before it was used for this experiment. The top 30cm of the soil had a Ph 5.81kg<sup>-1</sup>,organic matter, 2.90kg<sup>-1</sup>,organic carbon, 2.90kg<sup>-1</sup>,Nitrogen, 0.26gkg<sup>-1</sup>,Available P ,7.40kg<sup>-1</sup>,Available K, 0.26gkg<sup>-1</sup>, Exchangeable Mg,0.59 cmolkg<sup>-1</sup> (table 1).

The experiment was laid out in a randomized complete block design (RCBD) with four replicates. Plot sizes were 2m x 1.8m with 1m gap between plots. Total land area for the experiment was 20m x20m (400m<sup>2</sup>).The seedling spaced at 60cm x30cm with one plant per stand. Weed was controlled by the use of hoe as at when necessary while insect pest was controlled using Karate at the rate of 40ml to 20litre of water as at when needed. The plant were allowed to grow for 8 weeks after transplanting while the fertilizer treatments were applied a week after transplanting using ring method. The fertilizer treatments were: 0kg/ha (control) ,100,200,300 and 400kg/ha. Six plants per plot were also selected and tags for fruits and seeds traits assessments. The plants were left for 18 weeks after transplanting while 36 fruits were harvested per plots which were later sorted out into small, medium and big fruits. Among each fruit size category 3 fruits were selected based on 4 ripening stages.

Growth parameters were assessed fortnightly from 2 weeks after transplanting (WAT) to 8 weeks after transplanting. The parameter were stem height, leave number, leaf area, number of off shoot per plant and the yield parameters such as seed weight, number of seed per fruit, average fruit weight, and fruit yield. Data was analyzed using analysis of variance (ANOVA) at 5% level of probability and the means were compared using LSD.

#### RESULTS

Application of NPK fertilizer at different levels improved the vegetable growth parameters measured and it is significantly better when compared with no fertilizer treatment (0kg/ha). The plant height was at its highest at (8WAP) when 400kg/ha of NPK were applied followed by the application of 300kg/ha fertilizer and the least with the control (0kg/ha)( table 1). Leaf area was significantly different at all the growth stages . The highest leaf area recorded was at 6WAP through the application of 400kg/ha fertilizer followed by plant that received 300kg/ha fertilizer treatment and the least with 0kg/ha (table 2). Fertilizer treatments were all

#### **Research Article**

## Copy Right ©KY Publications Journal of Advanced Studies in Agricultural, Biological and Environmental Sciences (JABE)

# A Peer Reviewed & Refereed, International Open Access Journal Vol.1.Issue.1.2014



http://www.jabe.in

significantly affect the number of leaves of the vegetable at all the growing stages study except at 8WAP.Plant that received 400kg/ha fertilizer produced the highest leaf number at all stages of growth followed by 300kg/ha fertilizer treatment which are not different statistically from the plant that received 200kg/ha treatments (table3).The number of off shoot per plant were also significantly affected by the fertilizer application at all growth stages of the crop and plants that were treated with 400kg/ha fertilizer had significant higher number of offshoot per plant followed by 300kg/ha treatment which is significantly similar in mean values to 200kg/ha treatments and the least from unfertilizer at different rate produced significantly higher yield when compared with unfertilized plant. Application of 300kg/ha fertilizer treatment produced the highest shoot yield followed by 200kg/ha treatment and least from unfertilized plant (fig 1).The shoot crude protein of solanum marcrocarpon was affected by the application of NPK fertilizer in this study and plant that received 400kg/ha fertilizer produced the highest crude protein followed by plant that treated with 300kg/ha and the least from unfertilized plant (fig 1).The shoot crude protein of solanum marcrocarpon was affected by the application of NPK fertilizer in this study and plant that received 400kg/ha fertilizer produced the highest crude protein followed by plant that treated with 300kg/ha and the least from unfertilized plant (fig 2).

Property	Value
РН	5.81
Organic carbon	2.90
Available N	0.26
Available P	7.40
Exchangeable K	0.29
Exchangeable Ca	3.11
Exchangeable Mg	0.59
% Sand	86.0
% Silt	7.50
% Clay	6.50

Table 1: Soil chemical and physical properties

Table 2: NPK effect on stem height of Solanum marcrocarpon at different growth stages

			Stem height (cm)	
Fertilizer rate (Kg/ha)		→Weeks after planting ◆		
	2	4	6	8
0	7.9	10.3	15.7	16.3
100	19.2	20.5	21.3	22.3
200	20.9	18.4	20.2	24.5
300	22.6	23.7	24.4	25.6
400	27.5	28.3	28.9	30.4
Prob. of F	Xx	Х	Ns	Х
LSD (5%)	11.6	14.5	15.8	12.1

x, xx = Significant at 5 and 1% probability levels respectively; ns = not significant at 5% probability

A Peer Reviewed & Refereed, International Open Access Journal Vol.1.Issue.1.2014



http://www.jabe.in

Table 3: NPK effect on leaf area of Solanum marcrocarpon at different growth stages					
	Leaf area (cm <sup>2</sup> )				
Fertilizer rate (Kg/ha)			•Weeks after planting	←	
	2	4	6	8	
0	2.7	18.4	8.4	26.9	
100	81.6	150.1	215.4	155.4	
200	85.9	95.6	117.3	112.5	
300	104.3	120.7	127.2	136.7	
400	145.9	167.9	257.0	192.1	
Prob. of F	х	Х	x	Х	
LSD (5%)	114.7	129.7	134.9	133.5	

x, xx = Significant at 5% and 1% probability levels respectively; ns = not significant at 5% probability

Table 4: NPK effect on number of leaves/plant of <i>Solanum marcrocarpon</i> at different growth stages	
Number of leaves / plant	

			Number of leaves/plant			
Fertilizer rate (Kg/ha)						
	2	4	6	8		
0	4.5	3.0	6.2	8.2		
100	4.4	8.3	8.8	11.4		
200	6.3	10.5	10.6	14.2		
300	6.2	10.1	10.2	12.2		
400	8.6	14.8	15.0	17.3		
Prob. of F	Х	Х	X	Ns		
LSD (5%)	3.3	6.9	7.1	9.4		

x, xx = Significant at 5 and 1% probability levels respectively; ns = not significant at 5% probability

Table 5:
 NPK effect on number of off shoot/plant of Solanum marcrocarpon at different growth

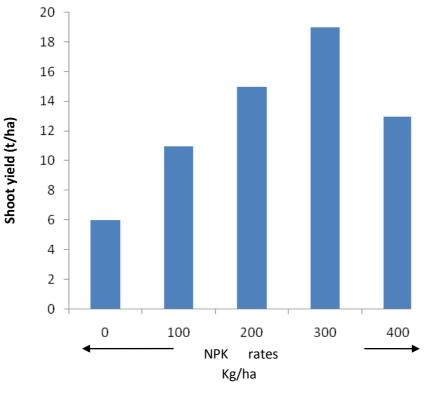
stages					
			Number of offshoot/plant		
Fertilizer rate (Kg/ha)		Weeks after planting			
	2	4	6	8	
0	0.0	0.0	0.0	0.0	
100	3.2	4.0	4.4	5.3	
200	4.1	5.5	6.4	7.2	
300	4.0	5.5	6.2	7.0	
400	4.8	6.1	6.7	7.8	
Prob. of F	Xx	xx	Xx	Xx	
LSD (5%)	2.5	3.0	2.8	3.3	

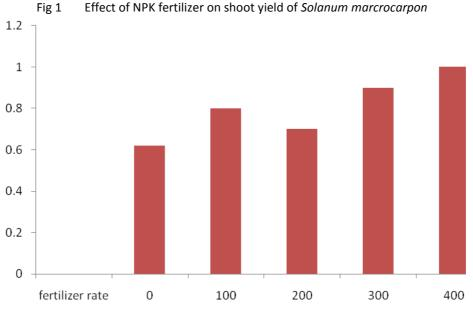
x, xx = Significant at 5 and 1% probability levels respectively; ns = not significant at 5% probability

A Peer Reviewed & Refereed, International Open Access Journal Vol.1.Issue.1.2014



http://www.jabe.in





## Fig 2: Effects of NPK fertilizer rates on the crude protein content of solanum microcarpon **DISCUSSION**

The results of the study shows that application of NPK fertilizer improved the vegetative growth parameters of the plant ie the fertilizer gave a significant increase in the

Plant height, number of leaves, leaf area and number of off shoot per plant of solanum marcrocarpon plant when compared with unfertilized plant. This work agree with Olaniyi and Ojetayo (2010) who reported that

# A Peer Reviewed & Refereed, International Open Access Journal Vol.1.Issue.1.2014



http://www.jabe.in

application of fertilizer gave vigorous development in plant vegetative parts due to the release of considerable amount of nutrients for plant use, which is essential for the formation of plant essential molecules such as chlorophyll and protoplasm.

The observed behavior of vegetable shoot yield in this experiment is attributed to NPK fertilizer ability to released nutrient elements quickly for plant uptake. This is in line with the report of Olatunji and Ayuba (2011) that application of NPK fertilizer produced higher yield of maize. The effectiveness of NPK fertilizer on improved shoot crude protein of solanum marcrocarpon is attributed to the released of considerable amount of Nitrogen which is an essential element for the production of protein by the plant. This is in line with the work of Akanbi et al (2007) which shows that nutritional contents of telfairia occidentalis were improved with adequate fertilizer application and the crude protein ,iron (Fe) and ascorbic acid contents were better in plants that received 100%NPK fertilizer.

In conclusion, this research work showed that application of fertilizer is imperative to achieved optimum growth and shoot yield of solanum microcarpon and applying NPK 15-15-15 at the rate of 300 to 400kg/ha is adequate for the optimum shoot yield production of this vegetable.

#### REFRENCES

- [1]. Akanbi,WB,Adebooye,OC,Togun,AO,Ogunrinde,JO,Adeyeye,AS (2007).Growth, herbage and Seed yield and quality of telfairian occidentalis as influenced by cassava peel compost andMineral fertilizer.World journal of Agricultural Sciences 3 (4):508-516.
- [2]. Akanbi,WB,(2002).Growth nutrient uptake and yield of maize and okra as influenced by co-Post and nitrogen fertilizer under different cropping systems.Ph.D Thesis UniversityOf Ibadan, Nigeria, 228pp.
- [3]. Akanbi, AB, Togun, AO (2002). The influence of maize-stover compost and nitrogen fertilizer On growth, yield and nutrient uptake of Amaranth. Scientia. Horticuturae 93:1-8.
- [4]. Bitten bender, H.C, Hue, N.V, Kent F and Hilary, B, (1998) Sustainability of organic fertilization macadamia with macadamia husk- manure compost. Commun soil sci. plant Anal 29 (3&4): 409-419.
- [5]. Donovan, G., and Casey, F. 1998. Soil fertility management in Sub-Saharan Africa. World Bank Technical Paper No. 408. World Bank. Washington, D.C
- [6]. IITA (1990). Selected Methods for Soil and Plant Analysis. Manual series No.1. International Institute of Tropical Agriculture, Oyo Road Ibadan, Nigeria. pp. 1-68
- [7]. Olaniyi, J. O and Ojetayo, A. E. (2010). The effect of organomineral and inorganic fertilizers on the growth, fruit yield and quality of pepper (Capsicum frutescence). J. Animal & Plant Sciences, 8 (3): 1070-1076
- [8]. Olatunji, O. and Ayuba, S. A(2011) Effects of combined application of poultry manure and NPK 20-10-10 fertilizers on soil chemical properties and yield of maize (Zea may L.).Proceedings of the 35thAnnual Conference of the Soil Science Society of Nigeria.7th–11thMarch, 2011, Minna, Nigeria.
- [9]. Ojo, D.O. & Olufolaji, A.O., 1997. Optimum NPK fertilizer rates for growth and yield of Solanum macrocarpon (cv. 'Igdagba'). Journal of Vegetable Environment and Ecology 14(4): 834–836.
- [10]. Warren, R (1972). Soil test interpretations for vegetable crops. Oklahoma cooperative Extension Fact Sheets HLA,6036.Pp 1-4.(http://osufacts.okstate.edu).